Significant of Gradient Boosting Algorithm in Data Management System

Md Saikat Hosen^{1*}, Ruhul Amin²

College of Management, Capital Normal University, Haidian District, Beijing, **CHINA** Senior Data Entry Control Operator (IT), ED-Maintenance Office, Bangladesh Bank (Head Office), Dhaka, **BANGLADESH**

*Corresponding Contact: Email: <u>4192928030@cnu.edu.cn</u>

ABSTRACT

Gradient boosting machines, the learning process successively fits fresh prototypes to offer a more precise approximation of the response parameter. The principle notion associated with this algorithm is that a fresh base-learner construct to be extremely correlated with the "negative gradient of the loss function" related to the entire ensemble. The loss function's usefulness can be random, nonetheless, for a clearer understanding of this subject, if the "error function is the model squared-error loss", then the learning process would end up in sequential error-fitting. This study is aimed at delineating the significance of the gradient boosting algorithm in data management systems. The article will dwell much the significance of gradient boosting algorithm in text classification as well as the limitations of this model. The basic methodology as well as the basic-learning algorithm of the gradient boosting algorithms originally formulated by Friedman, is presented in this study. This may serve as an introduction to gradient boosting algorithms. This article has displayed the approach of gradient boosting algorithms. Both the hypothetical system and the plan choices were depicted and outlined. We have examined all the basic stages of planning a specific demonstration for one's experimental needs. Elucidation issues have been tended to and displayed as a basic portion of the investigation. The capabilities of the gradient boosting algorithms were examined on a set of real-world down-to-earth applications such as text classification.

Key words:

Gradient Boosting, Boosting Algorithm, Data Management System, Data Science

 7/20/2021
 Source of Support: None, No Conflict of Interest: Declared

 This article is licensed under a Creative Commons Attribution-NonCommercial 4.0 International License.
 Attribution-NonCommercial (CC BY-NC) license lets others remix, tweak, and build upon work non-commercially, and although the new works must also acknowledge & be non-commercial.

INTRODUCTION

A general task that emerges in various machine learning (ML) presentations is to construct a non-variable regression or categorization model from the datasets. However, when constructing a model in domain particular environments, one strategy is to construct a model from theory and handle its variables according to the observed datasets. The utmost recurrent method to data-driven demonstrating is to construct only a distinct robust prognostic model (Ahmed & Ganapathy, 2021). A diverse method could be to construct a vessel or an ensemble of prototypes for some specific learning task. One can cogitate constructing a set of "strong" representations such as neural networks that have the capacity of being further pooled altogether to generate a better extrapolation. Nonetheless, in training, the ensemble method depends on merging a large number of fairly weak modest models to achieve a robust ensemble extrapolation. The most noticeable instance of such ML ensemble procedures is unsystematic forests (Breiman, 2001) and "neural network ensembles" (Hansen and Salamon, 1990), which have established numerous successful presentations in diverse domains (Liu et al., 2004; Qi, 2012).

The shared ensemble methods such as random forests depend on modest averaging of prototypes in the ensemble method. The genus of boosting approaches is according to a diverse, beneficial scheme of ensemble development. The core notion of boosting is to introduce new prototypes to the ensemble consecutively (Ganapathy et al., 2021a). At respective distinct iteration, a fresh frail, base-learner classic is worked out conforming to the inaccuracy of the entire ensemble cultured so far. The first significant boosting methods were virtuously algorithm-driven that produced the comprehensive investigation of their possessions and presentation somewhat problematic (Schapire, 2002). Some assumptions as resulted from this, as to why these systems one or the other outclassed all other techniques, or on the antagonistic, were inappropriate as a result of serious overfitting (Sewell, 2011).

To create a link with the statistical structure, a gradient-descent built design of boosting approaches was formed (Friedman et al., 2000; Friedman, 2001). This design of boosting approaches and the conforming prototypes were named the "gradient boosting machines". This context also delivered the vital validations of the classic hyper-variables and well-known the operational base for additional gradient boosting algorithm growth. Gradient boosting machines, the learning process successively fits fresh prototypes to offer a more precise approximation of the response parameter. The principle notion associated with this algorithm is that a fresh base-learner construct to be extremely correlated with the "negative gradient of the loss function" related to the entire ensemble. The loss functions' usefulness can be random, nonetheless, for a clearer understanding of this subject, if the "error function is the model squared-error loss", then the learning process would end up in sequential error-fitting. Generally, the selection of the "loss function" is a matter of choice, with either a rich diversity of "loss functions" resulted so far and with the probability of executing one's task-specific loss.

Statement Problem

Previous data management systems used in managing and identifying money laundering have run effectively on models that could only handle some features and sizeable data. With the current expansion on the data size and the dependency of the world population on data management especially in financial institutions, there is a great need for expansion of data management systems (Amin & Vadlamudi, 2021). To utilize this appropriately, there is also a need for a system that will make data management very effective, while considering also the size of the data and the speed of processing. The gradient boosting algorithm comes with three basic features of multiclass classification, click prediction, and learning to rank (Guolin et al, 2017), which places the algorithm on the advantageous side of data management.

This high tractability enables the gradient boosting algorithms very modeled or streamlined to any individual data-driven task. It adds numerous independence into the classic design, therefore, making the selection of the utmost suitable 'loss function a matter of trial and error'. Conversely, gradient boosting algorithms are comparatively modest to execute, which permits one to investigate with diverse model plans. Furthermore, the gradient boosting algorithms trim revealed substantial feat not only in practical presentations but also in numerous ML and data extraction tasks (Bissacco et al., 2007; Pittman and Brown, 2011; Johnson and Zhang, 2012).

Gradient boosting is a machine learning technique for regression and cataloging problems that produce a prediction model in the form of an ensemble of weak prediction models. To a layman's understanding, gradient boosting makes use of a combination of groups of relatively weak prediction models to build a stronger prediction model. This algorithm is a powerful technique for building predictive models (Ahmed et al., 2021). The application of this algorithm varies greatly across several areas including data management systems. Gradient boosting has shown successful practical applications in several areas and various machine learning and data mining challenges such as; cryptocurrencies theft, power grids, neurorobotics, etc. The data management system is a fundamental collection of data, utilized for the collection, analyzing, and storage, and processing of data across commercial (large) data platforms, usually software. Gradient boosting is a widely used machine language algorithm (Ganapathy, 2018). It is widely used due to its efficiency, accuracy, and interpretability. Also because it makes use of multiclass classification, click prediction, and learning to rank (Guolin et al., 2017).

Recent studies have shown that data mining, clustering, and statistical signal processing models have been used to detect anomalies. But although these methods have been effective, they have been limited by their frequency of releasing false alarms which are usually positive. It is for this reason that a better method that detects intrusion from real and incoming traffic was proposed. As the database grows and its usage becomes large, there lies a need for real-time processing, which requires the need of stronger algorithm of which the gradient boosting technique comes in handy.

Objectives of the Study

This study is aimed at delineating the significance of the gradient boosting algorithm in data management systems. The article will dwell much the significance of gradient boosting algorithm in text classification as well as the limitations of this model.

LITERATURE REVIEW

Gradient Boosting Algorithm

Base-learner, as well as loss function models on request, can be arbitrarily identified. Practically, some given specific loss function $\Psi(y,f)$ and /or a custom base-learner $h(x,\theta_i)$, the solution of the variables predicts can be challenging to generate. Dealing with this, a fresh function $h(x,\theta_i)$, was proposed be represent the most equivalent to the negative gradient $\{g_i(x_i)\}^{N_{i=1}}$ along the experimental datasets:

$$g_t(x) = E_y \left[\frac{\partial \varphi(y, f(x))}{\partial f(x)} Ix \right] f(x) = f^i - 1(x)$$

A fresh function increment for the boost increment in the space function can be selected instead of one embarking on a search for the general solution, which is to be most associated

with $g_t(x)$. This allows for the standby of a possibly very tough optimization duty with the model least-squares minimization one;

$$(\rho t, \theta t) = \underset{\rho, \theta}{\operatorname{arg\,min.}} \sum_{i=1}^{N} [-g_t(x_i) + \rho h(x_i, \theta)]^2$$

In conclusion, the comprehensive formula of the gradient boosting algorithm as suggested by Friedman (2001) is shown in Table 1. The precise formula of the derived algorithm with all the equivalent formulas will seriously rely on the strategy adoptions of $\varphi(y, f)$ and $h(x, \theta)$. One can discover some popular cases of these algorithms in Friedman (2001).

If we contemplate links to previous advances, it will result in a renowned "cascade relationship neural networks" (Yao, 1993) that can be deliberated a distinct form of a gradient boosted classic, as distinct in Table 1. Meanwhile, the input-side load of the respective neuron turns into a fixed right once it was introduced to the network. This entire model can be regarded as a gradient boosting algorithm wherever the base-learner classic is just a neuron and the "loss function" is the normal squared error. This system also takes full advantage of the relationship amid the error of the entire network and the freshly generated neuron, which sorts the contrast more obvious.

Table 1: Algorithm 1, Comprehensive Form of Friedman's Gradient Boosting Algorithm

Algorithm 1 Friedman's Gradient Boost algorithm

Inputs:

- input data $(x, y)_{i=1}^N$
- number of iterations M
- choice of the loss-function $\Psi(y, f)$
- choice of the base-learner model $h(x, \theta)$

Algorithm:

- 1: initialize \hat{f}_0 with a constant
- 2: for t = 1 to *M* do
- 3: compute the negative gradient $g_t(x)$
- 4: fit a new base-learner function $h(x, \theta_t)$
- 5: find the best gradient descent step-size ρ_t :

$$\rho_t = \arg \min_{\rho} \sum_{i=1}^{N} \Psi \left[y_i, \widehat{f}_{t-1}(x_i) + \rho h(x_i, \theta_t) \right]$$

update the function estimate:

 $f_t \leftarrow f_{t-1} + \rho_t h(x, \theta_t)$ 7: end for

6:

Framework for a Gradient Boosting Algorithm

The framework for this algorithm is based on real-time data processing. The basis upon which this is built is divided into four stages namely; preprocessing, feature selection, anomaly detection, and results (see Figure 1).

During the data preprocessing phase, the raw datasets are normalized, cleansed, and mapped to obtain filtered data. It is after this phase that the gradient boosting feature selection approach is applied to filter data to select the most promising features from the entire datasets dynamically. Usually, real-time data obtained from sensors or real-time systems. For these datasets, the main challenge is consistency issues. And with these issues, the signal is lost and the measuring devices reset. To fix these issues, we need to do a data cleansing operation to remove incorrect data, every vague value, such as infinities and other irrelevant sets that will be avoided by the algorithm.

In this first stage, data cleansing, feature normalization into range, label encoding multiclass to binary takes place. In the second stage; feature selection, the features are scored and the most relevant features are extracted. In the anomaly detection stage, the dataset is trained using the tree-based algorithm. And in the result stage, there is testing also using the tree-based algorithm.

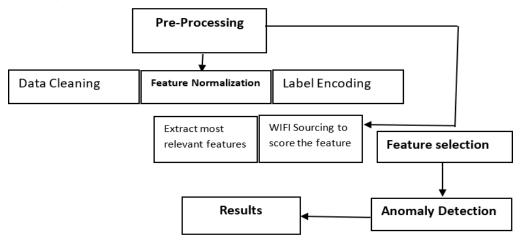


Figure 1: Gradient boosting algorithm framework

Application of Gradient Boosting Algorithms in Different Fields

Several scholars have written on the significance of gradient boosting in several fields. We shall discuss a few of them in detail.

Upadhyay et al (2020) in their work on Gradient Boosting Feature Selection (GBFS) with machine learning classifiers for intrusion detection on power grid examined a gradient boosting feature selection approach in the identification of the most promising features for anomaly detection in power grids. They described a framework that consists of three key components which are overlaid all through the entire process. It begins with preprocessing, where the features involved are mapped and then scaled to a specified range. During the execution stage, the learning efficiency and execution speed are, a gradient boosting feature selection based feature selection approach is employed. It is only applied to the filtered data sets to make the computation of the most promising feature from the entire datasets dynamically according to the network traffic. As soon as the reconstruction is done, the datasets are then used by a decision tree-based algorithm that classifies the various attacks and normal events on the power grids. Several experiments were conducted and the results revealed the efficiency of the framework in terms of accuracy, detection rate, and miss rate, and execution speed compared to the original dataset. This literature also projected the GBFS based model as being better in terms of performance when compared to other techniques described in various published works. While these other models rely on Supervisory Control and Data Acquisition (SCADA) systems to monitor and control complex electrical networks, the Gradient Boosting feature Selection (GBFS) based model makes use of more effective and efficient methods to make the process faster and less timeconsuming. The need for reliable energy for homes and industries has created increased interconnectivity and remote accessibility of the other systems based on the SCADA models has exposed them to cyber-attacks. This is an advantage of the GBFS based model over the other models.

Guolin et al. (2017) in their paper on LightGBM: a highly efficient gradient boosting decision tree proposed a gradient boosting decision tree algorithm. The proposed algorithm is named LightGBM and is the first of its kind. This model works through two techniques; Gradient-based one-side sampling and exclusive feature bundling. The gradient-based onesided sampling technique deals with a large number of data instances that can achieve a good balance between reducing the number of data instances and keeping the accuracy for learned decision trees, while the exclusive feature bundling handles a large number of features. This research worked on improving upon the Gradient Boosting Decision Tree (GBDT), having noticed that the gradient for each data instance in the gradient boosting decision tree provides users with useful information for data sampling. In so much that the training errors are associated with a small gradient, it is a clear indication that it is already well trained. To solve this issue, however, would be to discard every instance associated with small gradients. As brilliant as this technique sounds, it caused a distortion of the data distribution and therefore changed the datasets slightly and the accuracy of the learned model is hurt in the process. It is in solving this problem that the Gradient-based one side sampling technique is proposed. Both theoretical and experimental results on the two techniques reveal the relationship between the experimental and theoretical studies of the model. And with the help of the two techniques, Gradient-based-side sampling and the exclusive feature bundling, the LightGBM can significantly perform better than the other known models in terms of computational speed and memory consumption which is a basic essence for gradient boosting.

Vassallo et al. (2021) on the application of gradient boosting algorithms for anti-money laundering in crypto-currencies, investigated the potential application of the decision treebased gradient boosting algorithm in conjunction with efficient hyper-parameter optimization and data sampling techniques. Fighting financial crimes has been very much around for as long as one can imagine, but the introduction of crypto-currencies just added another layer of complexity in the fight against financial crimes. Crypto-currencies are known to not require any central authority and therefore offer pseudo-anonymity to everyone who uses the platforms. Because of this pseudo-anonymous feature, criminals can easily disguise themselves amongst the crop of legitimate users. But this openness also motivates the one who is interested in investigating financial crimes to have a soft landing especially in conducting forensic examinations for all users for a specified time frame. In this study, the authors focused on the detection of activities classified as illicit, such as scams, financial terrorism, and Ponzi schemes on crypto-currency infrastructures, not only on account levels but also on transactional levels. The cryptocurrency domain makes criminal activities difficult to identify, and so it becomes difficult to differentiate authentic accounts from fraudsters and authentic transactions from fraudulent transactions, because of the dynamism of the crypto-currency environmental framework and the imbalance in the data class which is created by evolving techniques deployed by criminals to avoid detection. The model proposes an adaptation of the gradient boosting algorithm called eXtreme Gradient Boosting (XGBoost) to handle evolving data streams with the utilization of generalization stacking to update the underlying ensemble was also proposed and showed to be effective.

METHODS

The basic methodology as well as the basic-learning algorithm of the gradient boosting algorithms originally formulated by Friedman (2001), is presented in this section. This may serve as an introduction to gradient boosting algorithms.

Function Prediction

A problem of function prediction in the conventional supervised learning system is considered. The point that the learning is supervised leaves a tough constraint on the investigator, as the datasets have to be provided with an adequate set of appropriate target markers (which is usually costly to mine for instance, when it requires forming a costly study). The dataset is arrived at $(x, y)_{i=1}^{N}$ where x=(x1,...,xd) represent the expounding input parameters andy denotes the equivalent labels of the feedback parameter. The objective is

to recreate the unidentified functional dependence $x \xrightarrow{\prime} y$ with the estimate $\tilde{f}(x)$ such that approximately quantified loss function $\varphi(y, f)$ is curtailed:

$$\tilde{f}(x) = y$$

 $\tilde{f}(x) = \underset{f(x)}{\operatorname{arg\,min}} \varphi(y, f(x))$

It worthy to note no assumption is made at this stage concerning the form of neither the true function dependence f(x), nor the form of the function prediction $\tilde{f}(x)$. If the prediction problem is a rewrite in terms of prospects, the corresponding formulation could reduce the estimated loss function over the feedback parameter $E_y(\varphi|y, f(x)|)$, trained on the experiential expounding data x:

$$\tilde{f}(x) = \arg \min_{f(x)} E_x \left[E_y(\varphi \lfloor y, f(x) \rfloor) x \right]$$

Entire dataset expectation

The feedback parameter y arises from diverse distributions. This logically leads to measurement of diverse function $loss \varphi$. In specific, if the feedback parameter is binary, that is $y \in \{0,1\}$, the binomial loss function can be considered. If the feedback parameter continuous that is $y \in \mathbb{R}$, classical L₂ squared loss function or "strong regression Huber loss". For the rest feedback distribution families such as specific loss functions, Poisson counts have to be constructed. To create the problem of tractable function estimating, function search interplanetary can be restricted to a variable family of functions $f(x, \theta)$. This would modify the "function optimization problem into the variable estimation" one:

$$\tilde{f}(x) = f(x, \widetilde{\theta})$$

$$\tilde{\theta} = \arg \min_{\theta} E_x \left[E_y(\varphi[y, f(x, \theta)]) x \right]$$

Classically the closed-form results for the factor predicts not accessible. To execute the approximation, iterative numerical processes are deliberated.

Numerical Optimization

Assuming M iteration steps, the factor predicts can be expressed in the incremental form:

$$\hat{\theta} = \sum_{i=1}^{M} \hat{\theta}_i$$

The modest and the most commonly applied factor approximation process is the sharpest gradient parentage. GivenNdatasetfacts(x, y)_{*i*=1}^{*N*}. The intention is to reduce the empirical loss function J(θ) over this experiential dataset:

$$I(\theta) = \sum_{i=1}^{N} \varphi(y_i, f(x_i, \theta))$$

The typical sharpest parentage optimization process is according to successive enhancement besides the route of the 'gradient of the loss function' $\nabla J(\theta)$. As the factor estimations $\hat{\theta}$ are shown incrementally, we would differentiate the prediction representation. By the subscript index of the estimate $\tilde{\theta}_t$ would deliberate the t-th incremental phase of the estimate $\tilde{\theta}$. Thesuperscript $\tilde{\theta}$ resembles the distorted approximation of the entire ensemble that is the summation of all the approximation increments from phase 1 up till phase t. The sharpest parentage optimization process is structured as follows:

- 1. Modify the factor that predicts $\tilde{\theta}_{\circ}$. For respect iteration *t*, recurrence
- 2. Find the gradient of the loss function $\nabla J(\theta)$, assumed the obtained factor predicts of the ensemble:

$$\nabla J(\theta) = \{\nabla J(\theta_i)\} = \left[\frac{\partial J(\theta)}{\partial J(\theta_i)}\right]_{\theta = \tilde{\theta}}$$

3. Calculate the new incremental factor predict $\tilde{\theta}_t$:

4. Add the new predict $\tilde{\theta}$ to the ensemble

Optimization in Function Space

The standard variance between boosting approaches and predictable ML systems is that optimization is apprehended out in the function interplanetary. That is, the parameterize function approximation $\hat{f}(x)$ in the preservative functional system:

$$\hat{f}(x) = \hat{f}^{M}(x) = \sum_{i=0}^{M} \hat{f}^{i}(x)$$

To brand an active method possible in preparation, one can survey a parallel plan of parameterizing the household of functions. Here we add to the reader the parameterized "base-learner" purposes $h(x,\theta)$ to differentiate them from the general ensemble function approximations f(x). One can select dissimilar families of base-learners such as conclusion trees or keys. Numerous selections of base-learner representations are measured and labeled in the suitable section of this commentary. We can now express the "greedy stepwise" method of function incrementing with the base-learners. For this purpose, the optimal step-size ρ should be stated at each iteration. For the gradient boosting algorithm, the methodology has been discussed in the literature review.

RESULTS AND DISCUSSION

Text Classification

The construction of sparse models is one of the advantages of gradient boosting algorithms. These features can be expressed in several practical cases that is when an estimator dataset is derived from a very huge dimensional dissemination whilst consisting of very minimal sparsely disseminated data. In this application, more attention will be given to a distinct gradient boosting algorithm construction as the sparse pattern of the data is evaluated. A general instance of such a dataset is the supposed document-term matrices as well as the same data arrangements. The document row is termed matrix correspond to a specific article and the column portrays the frequency of a specific word incident in this article. The words occurrence is considered very high, several of them seldom appear in the rest of the text evaluated, hence, displaying no frequency in the majority of the text or articles.

Application description

Under this section, the focus point will be the performance of evaluation of gradient boosting algorithm system on the CNAE-9 dataset (Bache and Lichman, 2013). This dataset was collected to automatically classify Brazilian firms according to their text descriptions into nine groups or categories, based on their economic actions. The data contains one thousand and eighty rows, equivalent to the articles, and has eight hundred and fifty-eight columns, illustrating frequencies of specific words. A distinguishing feature of the dataset is that it is very sparse that is up to 99.2% of the output matrix is inputted with zeros.

Data processing

The original data compilation and processing are less significant in this application, you see more details to this in Ciarelli and Oliveira (2009). This section will only be concentrated on how to apply gradient boosting algorithms to the existing dataset with no modifications to its features, and any peripheral expert-driven knowledge consisted. Owing to the data that the sparsity of the dataset, the former methods to address this classification challenges depends on diverse dimension reduction approaches (Ciarelli et al. 2010).

To ensure the proceeding a bit easy, constructing a sparse gradient boosting algorithm model is considered that is "off the shelf" by the plan. Particularly, 9 gradient boosting algorithm prototypes will be built as stated earlier for the respective group in the same "one versus all" manner with each prototype weighted similar approach as before, with forged positive weights $w_{fn} = 9$.

The experimental set and general train convention because of output comparison, as in the former works that reached out to this dataset (Ciarelli and Oliveira, 2009), considering the first nine hundred points for the working out and the rest one hundred and eighty points for experimenting the prototypes. The final equivalent and precision confusion matrix will however be assessed on the experimental set points (Ganapathy & Fadziso, 2020).

Gradient Boosting algorithms

For text classification, because of having many other than 2 groups, the simple average precision is considered once more. E average as the prototype assessment criteria:

$$E_{Ci} = \frac{1}{9} \sum_{i=1}^{9} E_{Ci}$$

Since no first-hand information is available, the factors are set λ =0.01, M_{max}=1000, and continue with the bootstrap prediction of M. Setting λ =0.01 is some kind of the evasion value. Applying smaller values of (an approach utilized for tuning a function by introducing an extra penalty term in the error function) regularization factor will regard the greater

understanding of overfitting. For predicting the ultimate number of repetitions, M we consider B = 25.

Model evaluation

In the building gradient boosting algorithm, the type of loss function and base-learners to optimize is to be selected, in addition to many hyper factors. Because there is no particular requirement to manipulate the loss function, Bernoulli loss is chosen. Although, the baselearners selection is importantly aggravated by the dataset geometry. The introduction of the smooth term is not necessary, because the dataset is sparse and rarely consists of values diversity from 0 to 1. However, the selection of "non-stump decision trees" that is trees containing non-trivial interactions, may pave the way to exceeding complications into the system. This will give rise to unstable fit that will be level to overfitting because of abundance leaves, matching to 0-levels of diverse parameters. As a result, tree-stump and GLMs would tend the same due to the particulars of the explained data dissemination. However, only the GLM base-learner prototype will be considered. Immediately after the selection of the type of base-learners and the loss function, specifications for the learning hyper factor M and λ should be taken into consideration. For a specific setting. Function increments are introduced as accurately and small as possible because of the high understanding of the over-fitting of the dataset. The preliminary setup of $\lambda = 0.01$, $M_{max} =$ 100, 000 and the general B = 25 are a better startup for this test. It is important to note that utilizing subsampling has to be handled with utmost carefulness, as it is possible to end up with entirely degenerate factors with all 0 values. Also, because of the sparsity of the dataset. The use of cross-validation is not that important as bootstrapping, therefore, both of these approaches can result in this problem. The bootstrap predictions for the number of baselearners, M of the gradient boosting algorithm stated above with $\lambda = 0.01$ are shown in Figure 2. This plot signifies the convergence rate for the gradient boosting algorithm, fitted only for the first class, but the same images can be obtained for any of the rest 8 groups.

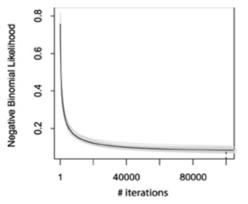
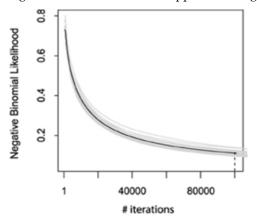
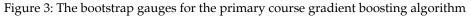


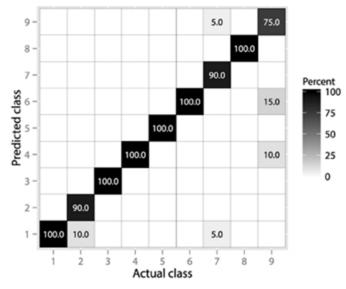
Figure 2: The bootstrap predictions for the number of base-learners, M of the gradient boosting algorithm

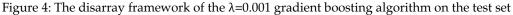
We will derive that even though the held-out blunders don't begin growing with the number of cycles considerably expanded, there could be no real request in this surpassing sum of learning. The test set classification result from building the over-stated show with all the 100,000 boosts comes to precisely 95%, or171 adjust out of 180. Diminishing the number of cycles M by half, M=50,000 leads to a slight diminish in the test set exactness to94.44%. Now we'll organize a comparable reenactment test with the same learning

parameters, but with the shrinkage diminished to Wildernesses in λ =0.001. The coming about bootstrap gauges for the primary course gradient boosting algorithm are displayed in Figure 3. Even though the preparing mistake after the learning procedure is higher than that of the past test, the test set error remains at the same level with 95% adjust classifications, which indicates the comparative generalization properties of the demonstration planned. Within the past works with other models, tried on this dataset, the maximal test set exactness accomplished was 92.78%, with the kNN classifier utilized on the dimensionality diminished to 200. The disarray framework of the λ =0.001 gradient boosting algorithm on the test set has appeared in Figure 4. Values interior the boxes compare t









Application Conclusion

We have effectively accomplished an exact result on the current application. But precision alone doesn't vital infer anything about the fitted demonstrate behavior. Even though we have built the general coming about demonstrate from 9 one-class gradient boosting

algorithms, each of the models depends on around 70 factors. The full number of the interesting factors within the coming about 9-class boosted GLM demonstrate is 246. This is often impressively scanty when compared to the original 856 measurements, be that as it may, each of the classes depends on indeed lower-dimensional sub-models. Given the initial labels of the classes and variable names, one could too make a more point-by-point analysis of the low-dimensional variable interconnections between classifiers (Ganapathy, 2021a). Alongside the high-accuracy of the coming about demonstrate, ready to conclude that this approach seems effectively and proficiently be embraced within the comparable mechanical application, not requiring any complex show plan, fair "off-the-shelf."

There are two bunches of promising neurorobotics applications for gradient boosting algorithms: the high-accuracy design acknowledgment applications and the ensemble-based neural reenactments. When considering pattern acknowledgment issues, one can proficiently survey errands like speaking and movement acknowledgment with boosted worldly models like Gee (Hu et al., 2007; Du et al., 2011). Another vital application is the extraction of significant data from great volumes of information. It could be a common reason issue, which has been efficiently illuminated with boosted outfit models within the web page ranking zone (Clemencon and Vayatis, 2009). The same boosted outfit positioning approach can be embraced in issues with neural movement information (Lotte et al., 2007). In ensemble-based reenactments, the most thought is to consider gradient boosting algorithms as the chart of submodels, where hubs are characterized by base-learners and the edges are either shared parameters of base-learners (e.g., department of the tree) or a few calculated measures. This would permit an adaptable however exceptionally characteristic way to reenact neural structures inside the conventional design acknowledgment issues. Based on the diverse properties of the gotten chart (Bullmore and Sporns, 2009) one would be able to explore properties of the resulting ensemble demonstrate, comparing it to the behavior of the genuine neural models (Latora and Marchiori, 2001; Simard et al., 2005). Other than, chart representation of the gathering models would permit one to outwardly look at the coming about models through chart visualization devices and formats (Hu, 2005)

Gradient Boosting Algorithm Limitation

Gradient boosting machines are an effective strategy that can successfully capture complex non-linear work conditions. This family of models has appeared significant victory in different commonsense applications. Additionally, the gradient boosting algorithms are amazingly malleable and can effortlessly be customized to diverse commonsense needs. In any case, all these come about and benefits don't come without charge. Even though gradient boosting algorithms can be considered to be a methodological framework than a specific strategy, gradient boosting algorithms still have a few limitations.

The foremost discernible issue of the gradient boosting algorithms that emerge in hone is their memory consumption. The taken toll of putting away a predictive model depends on the number of boosting cycles utilized for learning. As we examined within the regularization segment, to decrease the impacts of overfitting, the ideal number of iterations for a reasonable shrinkage parameter can be impressively huge (Chen et al., 2009).

In a few accuracy-intensive applications like interruption location frameworks, the specified number of weights can effortlessly be of the run of tens of thousands. Taking care of such gigantic models requires the capacity of all the parameters of each of the fitted base-learners. This issue can be mostly circumvented with the broad utilization of scanty base-learners or with the strategies of the outfit rearrangements (Kulkarni and Sinha, 2012). However, this

issue with memory utilization is common to all the gathering strategies and appears up more altogether with the expanded number of models one chooses to store. Another issue of gradient boosting algorithms that emerges from the tall memory consumption is the assessment speed (Ganapathy, 2019). To utilize the fit-ted gradient boosting algorithm model to get forecasts, one must assess all the base-learners within the outfit.

Despite the straightforwardness of each of the base-learners, when the outfit is impressively expansive, getting forecasts at a quick pace can get to be time-consuming. Subsequently, utilizing gradient boosting algorithms in seriously online assignments would most likely require the specialist to acknowledge a trade-off between the show complexity and the required number of work assessments per time interim (Khan et al., 2021). In any case, when the gradient boosting algorithms gathering is as of now learned, one can take full advantage of parallelization to get the expectations. Despite the parallelization of the work assessment, the learning method is successive and has problems with parallelization by the plan. Usually not a one-of-a-kind issue of gradient boosting algorithms, but not at all like numerous other ensemble procedures like irregular woodlands, this makes them on normal slower to memorize (Ganapathy. 2021b). This issue can be somewhat reduced utilizing the mini-batch learning and other traps to make strides in the computation costs of gradientbased learning (Cotter et al., 2011), be that as it may, the learning calculation still applied. The oversaid issues are computational and hence can be considered the fetched of employing a more grounded show. As we have depicted, gradient boosting algorithms are profoundly appropriate, giving numerous valuable properties to the professional.

Additionally, as already talked about, they permit for generally simple result translation, in this way giving the analyst with bits of knowledge into the fitted show (Ganapathy et al., 2021b). And as we are already famous, gradient boosting algorithms can be considered as a system for show plan, in this way allowing professionals, not as it were to customize, but moreover to plan exceptionally particular novel gradient boosting algorithms models for specific errands. This tall adaptability has driven to the advancement of a wide run of gradient boosting algorithms calculations, both planned for diverse particular loss-functions and utilizing distinctive data-specific base-learners.

CONCLUSION

This article has displayed the approach of gradient boosting algorithms. Both the hypothetical system and the plan choices were depicted and outlined. We have examined all the basic stages of planning a specific demonstration for one's experimental needs. Elucidation issues have been tended to and displayed as a basic portion of the investigation. The capabilities of the gradient boosting algorithms were examined on a set of real-world down-to-earth applications. In each case, gradient boosting algorithms given fabulous comes about in terms of precision and generalization. Additionally, the gradient boosting algorithms advertised extra bits of knowledge into the coming about show plan, permitting for more profound examination and examination of the modeled impacts.

REFERENCES

Ahmed, A. A. A., & Ganapathy, A. (2021). Creation of Automated Content with Embedded Artificial Intelligence: A Study on Learning Management System for Educational Entrepreneurship. *Academy of Entrepreneurship Journal*, 27(3), 1-10, <u>https://doi.org/10.5281/zenodo.4973057</u>

- Ahmed, A. A. A.; Paruchuri, H.; Vadlamudi, S.; & Ganapathy, A. (2021). Cryptography in Financial Markets: Potential Channels for Future Financial Stability. Academy of Accounting and Financial Studies Journal, 25(4), 1–9. <u>https://doi.org/10.5281/zenodo.4774829</u>
- Amin, R., & Vadlamudi, S. (2021). Opportunities and Challenges of Data Migration in Cloud. Engineering International, 9(1), 41-50. <u>https://doi.org/10.18034/ei.v9i1.529</u>
- Bache, K., and Lichman, M. (2013). UCI Machine Learning Repository. Irvine, CA: University of California, School of Information and Computer Sciences. Available online at: <u>http://archive.ics.uci.edu/ml/citation_policy.html</u>
- Bissacco, A., Yang, M.-H., and Soatto, S. (2007). Fast human pose estimation using appearance and motion via multi-dimensional boosting regression. In IEEE Conference on Computer Vision and Pattern Recognition, CVPR'07. (Minneapolis, MN). <u>https://doi.org/10.1109/CVPR.2007.383129</u>
- Breiman, L. (2001). Random forests. Mach. Learn.45, 5–32. https://doi.org/10.1023/A:1010933404324
- Bullmore, E., and Sporns, O. (2009). Complex brain networks: graph theoretical analysis of structural and functional systems. *Nat. Rev. Neurosci.* 10, 186–198. <u>https://doi.org/10.1038/nrn2575</u>
- Chen, H., Tino, P., and Yao, X. (2009). Predictive ensemble pruning by expectation propagation. *IEEE Trans. Knowl. Data Eng.* 7, 999–1013. <u>https://doi.org/10.1109/TKDE.2009.62</u>
- Ciarelli, P., and Oliveira, E. (2009). Agglomeration and elimination of terms for dimensionality reduction. In Ninth International Conference on Intelligent Systems Design and Applications, ISDA'09 (Pisa), 547–552. <u>https://doi.org/10.1109/ISDA.2009.9</u>
- Ciarelli, P., Salles, E., and Oliveira, E. (2010). An evolving system based on probabilistic neural network. In Eleventh Brazilian Symposium on Neural Networks (SBRN) (Sao Paulo), 182–187. <u>https://doi.org/10.1109/SBRN.2010.39</u>
- Clemencon, S., and Vayatis, N. (2009). Tree-based ranking methods. *IEEE Trans. Inf. Theory* 55, 4316–4336. <u>https://doi.org/10.1109/TIT.2009.2025558</u>
- Cotter, A., Shamir, O., Srebro, N., and Sridharan, K. (2011). Better mini-batch algorithms via accelerated gradient methods. In Advances in Neural Information Processing Systems 24 eds J. Shawe-Taylor, R. Zemel, P. Bartlett, F. Pereira, and K. Weinberger (Cambridge, MA: MIT Press), 1647–1655. Available online at: http://books.nips.cc/papers/files/nips24/NIPS2011_0942.pdf
- Du, J., Hu, Y., and Jiang, H. (2011). Boosted mixture learning of Gaussian mixture Hidden Markov models based on maximum likelihood for speech recognition. *IEEE Trans. Audio* Speech Lang. Process. 19, 2091–2100. <u>https://doi.org/10.1109/TASL.2011.2112352</u>
- Friedman, J. (2001). Greedy boosting approximation: a gradient boosting machine. *Ann. Stat.* 29, 1189–1232. <u>https://doi.org/10.1214/aos/1013203451</u>
- Friedman, J., Hastie, T., and Tibshirani, R. (2000). Additive logistic regression: a statistical view of boosting. Ann. Stat. 28, 337–407. <u>https://doi.org/10.1214/aos/1016218222</u>
- Ganapathy, A. (2018). Cascading Cache Layer in Content Management System. Asian Business Review, 8(3), 177-182. <u>https://doi.org/10.18034/abr.v8i3.542</u>

- Ganapathy, A. (2019). Image Association to URLs across CMS Websites with Unique Watermark Signatures to Identify Who Owns the Camera. American Journal of Trade and Policy, 6(3), 101-106. <u>https://doi.org/10.18034/ajtp.v6i3.543</u>
- Ganapathy, A. (2021a). Robotic Process Automation: End from Entrepreneurial Content Editing to Go Live. *Academy of Entrepreneurship Journal*, 27(3), 1-11.
- Ganapathy, A., & Fadziso, T. (2020). Intelligent Indexing and Sorting Management System
 Automated Search Indexing and Sorting of Various Topics. *Engineering International*, 8(2), 101-110. <u>https://doi.org/10.18034/ei.v8i2.554</u>
- Ganapathy, A., Ahmed, A. A. A, Siddique, M. NEA., (2021a). Easy URLs in the Content Management System with Crawlers for Added Security. Academy of Marketing Studies Journal, 25(4), 1-10. <u>https://doi.org/10.5281/zenodo.5002945</u>
- Ganapathy, A., Vadlamudi, S., Ahmed, A. A. A., Hossain, M. S., Islam, M. A. (2021b). HTML Content and Cascading Tree Sheets: Overview of Improving Web Content Visualization. *Turkish Online Journal of Qualitative Inquiry*, 12(3), 2428-2438. <u>https://www.tojqi.net/index.php/journal/article/view/1724</u>
- Ganapathy. A. (2021b). Pharmaceutical Company's Stock Leap through Machine Learning and AI Driven Input Injection. *Annals of the Romanian Society for Cell Biology*, 25(6), 11923– 11933. Retrieved from https://www.annalsofrscb.ro/index.php/journal/article/view/7783
- Guolin, K., Qi, M., Thomas, F., Taifeng, W., Wei, C., Weidong, M., Qiwei, Y. and Tie-Yan, L. (2017). LightGBM: A Highly Efficient Gradient Boosting Decision Tree. 31st Conference on Neural Information Processing Systems (NIPS 2017), Long Beach, CA, USA. Pp. 1-9.
- Hansen, L. and Salamon, P. (1990). Neural network ensembles. *IEEE Trans. PatternAnal. Mach. Intell.* 12, 993–1001. <u>https://doi.org/10.1109/34.58871</u>
- Hu, T., Li, X., and Zhao, Y. (2007). Gradient boosting learning of Hidden Markov models. In Proceedings of IEEE International Conference on Acoustics, Speech and Signal Processing (ICASSP'06) (Toulouse). <u>https://doi.org/10.1109/ICASSP.2006.1660233</u>
- Hu, Y. F. (2005). Efficient and high quality force-directed graph drawing. Math. J. 10, 37–71. Available online at: <u>http://www.mathematica-journal.com/issue/v10i1/graph_draw.html</u>
- Johnson, R., and Zhang, T. (2012). Learning Nonlinear Functions Using Regularized Greedy Forest. Technical Report. arXiv:1109.0887. <u>https://doi.org/10.2172/1052139</u>
- Khan, W., Ahmed, A. A., Vadlamudi, S., Paruchuri, H., Ganapathy, A. (2021). Machine Moderators in Content Management System Details: Essentials for IoT Entrepreneurs. Academy of Entrepreneurship Journa, 27(3), 1-11. <u>https://doi.org/10.5281/zenodo.4972587</u>
- Kulkarni, V., and Sinha, P. (2012). Pruning of random forest classifiers: a survey and future directions. In International Conference on Data Science Engineering (ICDSE) (Cochin, Kerala), 64–68. <u>https://doi.org/10.1109/ICDSE.2012.6282329</u>
- Latora, V., and Marchiori, M. (2001). Efficient behavior of small-world networks. Phys. Rev. Lett. 87:198701. <u>https://doi.org/10.1103/PhysRevLett.87.198701</u>
- Liu, Y., Wang, Y., Li, Y., Zhang, B., and Wu, G. (2004). "Earthquake prediction by RBF neural network ensemble," in Advances in Neural Networks ISNN 2004, eds F.-L. Yin, J. Wang,

- Lotte, F., Congedo, M., Lécuyer, A., Lamarche, F., and Arnaldi, B. (2007). A review of classification algorithms for EEG-based brain-computer interfaces. J. Neural Eng. 4, R1–R13. <u>https://doi.org/10.1088/1741-2560/4/2/R01</u>
- Pittman, S. J., and Brown, K. A. (2011). Multi-scale approach for predicting fish species distributions across coral reef seascapes. PLoS ONE 6, e20583. <u>https://doi.org/10.1371/journal.pone.0020583</u>
- Qi Y. (2012). Random Forest for Bioinformatics. In: Zhang C., Ma Y. (eds) Ensemble Machine Learning. Springer, Boston, MA. <u>https://doi.org/10.1007/978-1-4419-9326-7_11</u>
- Schapire, R. (2002). The boosting approach to machine learning: an overview.Nonlin. Estimat. Classif. Lect. Notes Stat. 171, 149–171. <u>https://doi.org/10.1007/978-0-387-21579-2_9</u>
- Sewell, M. (2011). Ensemble Learning. Technical Report, Department of Computer Science, University College London. Available online at: http://www.cs.ucl.ac.uk/fileadmin/UCL-CS/research/Research_Notes/RN_11_02.pdf
- Upadhyay, D., Maneroy, J., Zamanz, M. and Sampalli, S. (2020). Gradient Boosting Feature Selection with Machine Learning Classifiers for Intrusion Detection on Power Grids. IEEE Transactions on Network and Service Management, pp. 1-14.
- Vassallo, D., Vella, V. and Ellul. (2021). Application of Gradient Boosting Algorithms for Anti-money Laundering in Cryptocurrencies. *SN Computer Science*, 2(143), 1-15.

--0--